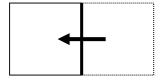
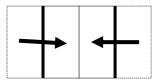
HOW TO MAKE A POCKET BOOK

- 1. make a hamburger fold
- 2. open up
- 3. make a hot dog fold
- 4. open up
- 5. make a cupboard fold
- 6. open up
- 7. make a hamburger fold
- 8. cut from the folded edge to the middle
- 9. open up
- 10. make a hot dog fold
- 11. make a concertina
- 11. fold the pages



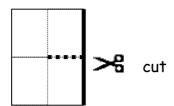




a hamburger fold

a hot dog fold

a cupboard fold



1₩	8 ₩	7₩	6 ↓
2 ↑	3 ↑	4	5 ↑